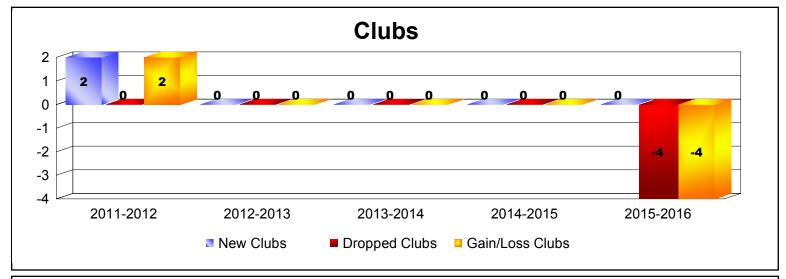
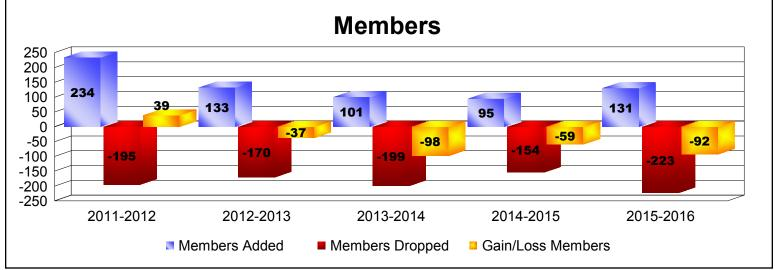
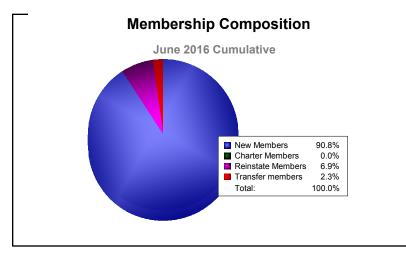
District 31 S

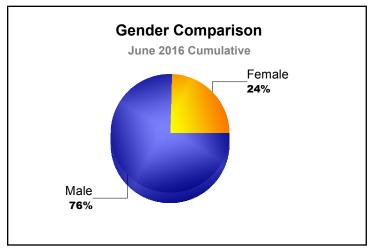
As of June 2016 Cumulative

Year	New Clubs	Dropped Clubs	Gain/ Loss Clubs	New Members	Charter Members	Reinstate Members	Transfer Members	Total Member Added	Total Members Dropped	Gain/ Loss Members
2011-2012	2	0	2	141	70	8	15	234	-195	39
2012-2013	0	0	0	94	5	26	8	133	-170	-37
2013-2014	0	0	0	83	0	11	7	101	-199	-98
2014-2015	0	0	0	85	0	6	4	95	-154	-59
2015-2016	0	-4	-4	119	0	9	3	131	-223	-92
Average	0	-1	0	104	15	12	7	139	-188	-49









MBR0065 Page 1 of 1 9/15/2016 10:45:11AM